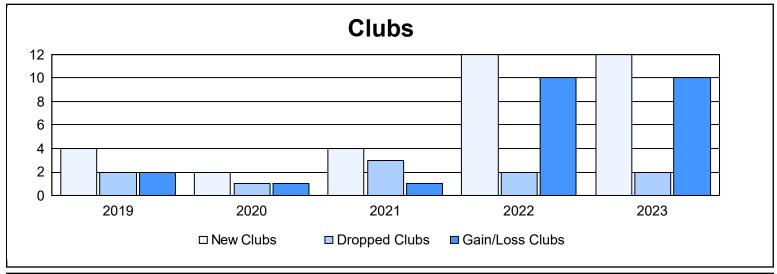
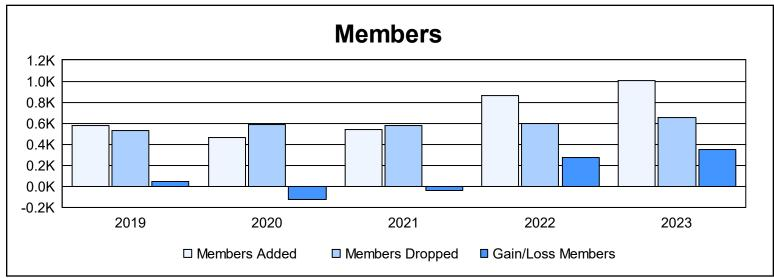
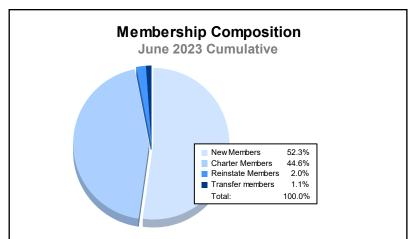
District 317 D

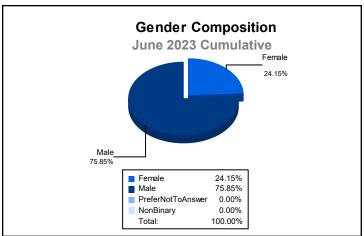
As of June 2023 Cumulative

Year	New Clubs	Dropped Clubs	Gain/ Loss Clubs	New Members	Charter Members	Reinstate Members	Transfer Members	Total Member Added	Total Members Dropped	Gain/ Loss Members
2018-2019	4	2	2	368	163	40	8	579	530	49
2019-2020	2	1	1	343	52	60	8	463	587	-124
2020-2021	4	3	1	392	114	22	9	537	581	-44
2021-2022	12	2	10	480	351	26	8	865	592	273
2022-2023	12	2	10	527	449	20	11	1,007	653	354
Average	7	2	5	422	226	34	9	690	589	102









MBR0065 Page 2 of 2 3/6/2024 2:33:13PM